



### WHERE WE LIVE, QUALITY HAS A LONG TRADITION

Founded in 1996, OTEC has quickly established itself as the market's technology leader by developing new machine concepts, inventions and improvements. OTEC supplies machines which are carefully tailored to the needs of specific industries and which are truly impressive in terms of cost-effectiveness, handling and precision and which are far superior to conventional systems. Around 100 members of staff employed at the company's headquarters in Southern Germany and a global sales network ensures excellent worldwide support and outstanding quality at all times.













#### **OTEC Präzisionsfinish GmbH**

Dieselstraße 8-12 · 75334 Straubenhardt-Feldrennach · Germany From 01.11.2015: Heinrich-Hertz-Str. 24 · 75334 Straubenhardt · Germany Tel. +49 7082 4911-20 · Fax +49 7082 4911-29 · Email: info@otec.de

www.otec.de

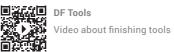
2 | THE DRAG FINISHING PROCESS

### OTEC: WE MAKE THE DIFFERENCE

Polishing, deburring, rounding or smoothing: We build drag finishing systems to finish any surface quickly and affordably. From small series production to large-scale industrial manufacturing. The OTEC drag finishing process is predestined for the finishing of large or heavy workpieces which cannot be finished in bulk. The workpieces are clamped in rotating holders and dragged through the process media at high speed. The high contact pressure and relative velocity between the workpiece and the process media gives perfect results in a very short time.

In order to obtain a quality equivalent to manual polishing, the right combination of media, tool holders and process parameters are essential. With 20 years' expertise in the design, construction and the development of efficient processes for our customers all over the world of mass finishing systems, we can truly say — OTEC makes the difference.



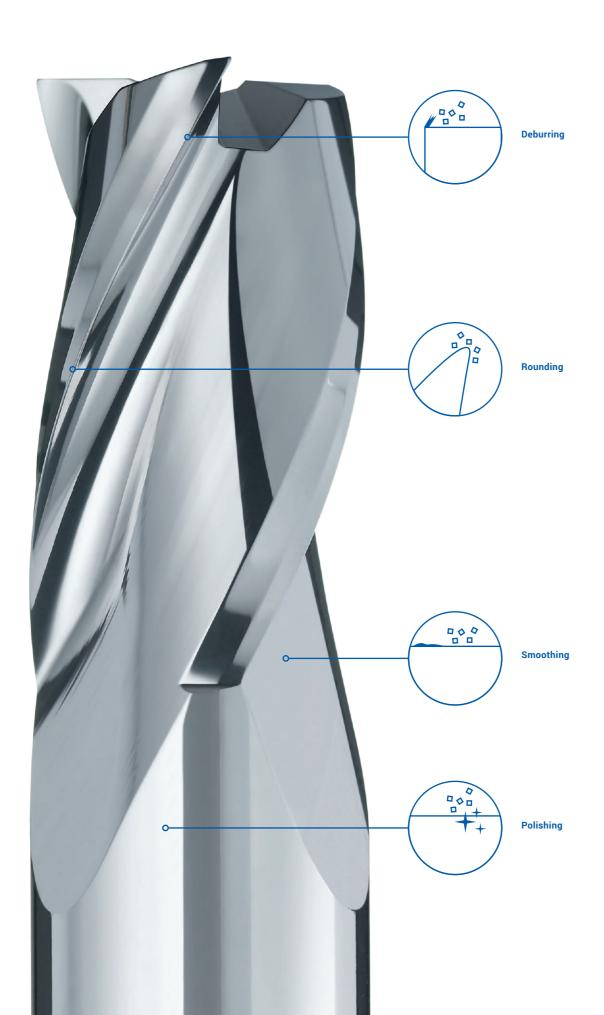




Tool holders
Polishing improves resistance
to corrosion



4 | AREAS OF APPLICATION



## WE GET YOU TO THE FINISH WITH µ PRECISION

OTEC-optimized surfaces ensure that workpieces fulfil the high requirements of our customers. The focus here is on the finish or properties of the surface. In series production, reliably repetitive results and costeffectiveness deliver a real competitive edge.

#### Deburring


Residual burring and swarf from the manufacturing process on the edges and surfaces impair the quality of a workpiece. By choosing the right media and the right process, these blemishes can be removed to give trouble-free downstream finishing and better handling.



Example: before with burring, after completely free of burrs

#### Rounding

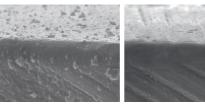
Edges are generally rounded in order to improve the reliability of a workpiece. A rounded edge is free of burrs, has no secondary burring and is therefore less susceptible to wear and chipping.



Example: cutting edge before and after finishing

#### **Smoothing**

With smoothing, the roughness of the surface is reduced, i.e. the unevenness in the peaks on the surface are removed. The benefits this brings include reduced friction, higher contact ratios and less wear. A further benefit is the removal of droplets after PVD coating.



Example: droplets before and after finishing

#### Polishing

In addition to improving the appearance of the workpiece surface, polishing also improves the physical properties of the surface. For example, an absolutely smooth and scratch-free surface increases the life of implants and in the case of cutting tools, a polished chip flute gives higher maximum cutting speeds.





Example: highly polished surface, Ra 0.01 µm

6 | FEATURES AND HIGHLIGHTS

# WHERE QUALITY IS INSIDE, QUALITY COMES OUT



With its DF series, OTEC offers a versatile range of drag finishing machines. Whether for small or large series production, every single machine fulfils the most demanding requirements in terms of cost-effectiveness and precision.

When you opt for an OTEC DF system, you are choosing unparalleled quality made in Germany – at a fair price. Top-quality materials guarantee long service life and a proven design concept ensures ergonomic and efficient handling.

The extensive standard equipment supplied and the wide range of modular add-ons make each unit future ready. For example, the process drums are made from stainless steel. In addition, up to 500 programs (expandable) can be stored and backed up onto a USB stick.

Optional modules are available to make each system even more user-friendly and reliable: for example, fully automatic or manual immersion depth control is available as an optional extra to program and regulate the ideal immersion depth of the workpiece. Process container cooling is available in order to keep the polishing granulate at a constant temperature and ensure maximum processing speeds.

Machines for wet finishing are equipped with a dosing regulator which enables the water flow and the concentration of the compound to be controlled via the touch panel.



#### Touch display

User-friendly control and programming of process parameters and – optionally – of the immersion depth.



#### **Dual motor drive**

With the dual motor drive, the speed of the rotor and of the workpieces can be set independently of each other. This enables the machine to be fine-tuned to the exact requirements of the workpiece.

# GENUINE COMPONENTS FOR A GENUINE SYSTEM

Machine + holder + process + workpiece. The whole is more than the sum of the parts. In order to deliver perfect results, holders and machines must be tested together and carefully coordinated.

Our OTEC workpiece holders make a significant contribution to the perfect processing results obtained by the DF series.

OTEC's proprietary tool holders ensure that the workpieces are mounted as quickly and effectively as possible and considerably speed up batch processing. In recent years, we have designed over 100 different types of holder in close cooperation with our customers. In particular, optional features such as laser-operated immersion depth control benefit the absolute compatibility of holder and machine.



#### Independently driven angled holder

Optionally available with the holder adjustable at an angle for finishing end surfaces and complex geometries.



#### **Quick tool changer**

This system enables tools such as drills and burs to be changed in seconds by means of lever.



#### Rigid holder

Rigid holder with quick tool changer



#### **Customized holders**

On request, we can develop special tool holders to meet your specific requirements.

8 | TECHNICAL SPECIFICATIONS | 10





#### **DF PHARMA series**

Specially developed to meet the requirements of the pharmaceuticals and food industries.



#### DF 5 TOOLS series

The solution for finishing tools in large-scale industrial production.



#### **DF 7 WET series**

Drag finishing machine for grinding and polishing workpieces in wet media.



#### DF 3 WET series

Ideally suited to finishing tools in small to medium production runs.



#### DF 10 TOOLS

With 10 workpiece holders, the first choice for finishing tools in very large quantities.



#### Special machines

Custom-built to your process requirements with our extensive experience and at a fair price.

## TECHNICAL SPECIFICATIONS

DF 3/4	DF 5/6	DF 7	DF 10	DF 40	DF 80
1180 x 970 x 2010	1380 x 1150 x 2010	1740 x 1360 x 2680	1740 x 1360 x 2680	1124 x 848 x 1972	1344 x 1050 x 1972
80	114	200	200	60	95
250	250	250	250	250	250
310-325	780-810	1700	1600	322	530
400	400	400	400	230	230
7,5	11	15	11	2,5	3
3/4	5/6	7	10	3	5
250/210	250/210	250	200	250/210	250/210
15	15	15	15	15	15
	1180 x 970 x 2010 80 250 310-325 400 7,5 3/4	1180 x 1380 x 970 x 1150 x 2010 2010 80 114 250 250 310-325 780-810 400 400 7,5 11 3/4 5/6 250/210 250/210	1180 x 1380 x 1740 x 1360 x 2010 2680  80 114 200  250 250 250  310-325 780-810 1700  400 400 400  7,5 11 15  3/4 5/6 7  250/210 250/210 250	1180 x       1380 x       1740 x       1740 x         970 x       1150 x       1360 x       2680         2010       2680       2680       2680         80       114       200       200         250       250       250       250         310-325       780-810       1700       1600         400       400       400       400         7,5       11       15       11         3/4       5/6       7       10         250/210       250/210       250       200	1180 x 970 x 2010       1380 x 1360 x 1360 x 2680       1740 x 1360 x 2680       1360 x 2680       1124 x 1360 x 2680       1972         80       114       200       200       60         250       250       250       250       250         310-325       780-810       1700       1600       322         400       400       400       400       230         7,5       11       15       11       2,5         3/4       5/6       7       10       3         250/210       250/210       250       200       250/210

dapter positions vith 3/4/6 head riven holder	DF 3: 9/12/18	DF 5: 15/20/30	21/28/42	30/40/60	9/12/18	15/20/30	
	DF 4: 12/16/24	DF 6: 18/24/36					
Maximum work- iece diameter with /4/6 head driven older (mm)	90/85/55	90/85/55	90/85/55	65/65/55	-	-	
Maximum work- iece weight with /4/6 head driven kg)	2,0/1,5/0,5	2,0/1,5/0,5	2,0/1,5/0,5	2,0/1,5/0,5	-	-	

SPECIAL MACHINES | 11 12 | PROCESS DEVELOPMENT AND MEDIA

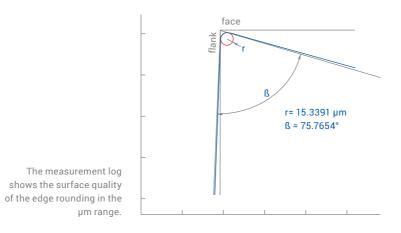


Do you have exceptional requirements for which there is not yet a solution on the market? Speak to us. As the technology leader in innovative drag finishing machines, special solutions made to our customers' specifications are our particular strength. We work closely with you to develop a highly customized solution, including the most suitable process. Our team will be pleased to advise you without any cost or obligation on your part and in absolute confidence. Call us: 07082 4911-20

Example: customized machine: DF 5/330 with a drum diameter

of 1100 mm

Every workpiece is different. For a reproducible and efficient process which always results in a perfect surface, all relevant parameters are determined and documented in the lab.



After processing a sample, we first create a log documenting all process parameters. On the basis of this information, the details of stock removal, quality of finish, surface compaction and other technical data are clear to see. This provides valuable insights which subsequently enable us to determine the combination of grinding and polishing media that is right

Our OTEC research lab offers you a professional

your workpiece and your application.

for you.

service and can develop a process fine-tuned to

Alternatively, we can also advise you without finishing a sample if you send us a high-quality photo of your workpiece. If you order a machine, the process log relating to your application is, of course, free of charge.

#### Example of a process log

Task:	grinding and polishing	Clockwise:	50 %	Additional drive:	✓
Material:	titanium	Counter-clockwise:	50 %	Holder:	Angled holder 3-way 7
Manufacturing process:	casting				

#### Machine: DF 5 Wet

Process stage 1	<b>Time</b> 45 min	Process wet grinding	Media  DBS 6/6 ceramic chips	Compound SC 15 compound	Rotor speed 35	Holder speed
Process stage 2	<b>Time</b> 60 min	<b>Process</b> wet grinding	Media KM 6 plastic chips	Compound SC 15 compound	Rotor speed 45	Holder speed
Process stage 3	Time 30 min	<b>Process</b> dry polishing	Media M5/300 corn granulate	Compound PP 04 polishing powder	Rotor speed 45	Holder speed